

User Manual

# Wallee Payment Provider Plugin for Odoo v17.0



# **Table of Contents**

1. Introduction	3
2. Features	3
3. Working	4
3.1. Odoo Backend Configuration for Wallee	5
3.2. Payment Processing from Website	9
3.3. Order Status	
3.4. Wallee Multi-Website for Multi-Space Backend Configuration	11
3.5. Invoice Payment Process	14
4. Technical Requirements / Compatible With:	20
5. Changes Log / Release Notes	20
6. Support	20



# 1. Introduction

The Wallee payment provider extension from PIT Solutions acts as a bridge between Wallee and the Odoo Web Shop, offering a standardized solution for accepting payments through a wide range of global payment providers.

Key Characteristics include:

- Unified Payment Gateway: This extension centralizes payments through a single gateway, enabling transactions with numerous providers including Credit/Debit Card, PostFinance E-Finance, PostFinance Card, TWINT.
- **Comprehensive Payment Processing:** Wallee goes beyond basic payment processing by providing additional features such as reconciliation services.
- **Broad Payment Network:** It connects Odoo Shop users to a payment hub that integrates with over 50 payment gateways and processors, ensuring a broad array of payment options.
- Efficient Integration: Utilizing REST APIs, the connector helps reduce cart abandonment by providing customers with their preferred payment methods and lowers costs through optimized payment routing.

This extension significantly enhances the payment experience for Odoo Shop users, offering flexibility and cost-effectiveness while accommodating a wide variety of payment options.

## 2. Features

- **Easy to Install:** Quick and straightforward installation process.
- Flexible: Adapts to various business needs and payment requirements.
- User-Friendly: Intuitive interface and configurable settings to match individual preferences.
- Unified Payment Gateway: Centralized payment processing through a single gateway.



- Multiple Payment Methods: Supports a wide range of payment options including Credit/Debit Card, PostFinance E-Finance, PostFinance Card, TWINT.
- Transaction Management: Efficiently handles and maintains transaction records.
- **Customizable Notifications:** Allows for tailored system notifications.
- **Multi-Website and Multi-Space Support:** Configurable for multiple websites and spaces.

# 3. Working

The Wallee back-end offers flexible configuration options to tailor the payment experience:

**Payment Method Management:** Admins can define which payment methods are available to users, customizing the payment options as needed.

**Payment Completion Process:** Admins have the choice to redirect users to the payment service provider's site for transaction completion or handle payments within the shop site using an I-frame. The method of handling payments (redirection, I-frame, or both) depends on the capabilities of the payment service provider.

**Enhanced Security with 3D Secure:** Admins can enable 3D Secure functionality to add an extra layer of security during the checkout process. When enabled, users will be directed to the 3D Secure service of the payment method to handle their payment details securely.

**Customizable Notifications:** Admins can adjust notification contents for various payment statuses such as pending, completed, or canceled. Additionally, system notifications like help messages and order completion thank-you messages can be customized.

**Editable Documents:** Order emails, invoices, reminders, packing slips, and other related documents can be modified to fit specific formats and requirements.

These features ensure a flexible, secure, and tailored payment experience for both administrators and users.



# 3.1. Odoo Backend Configuration for Wallee

Screenshot 1: Payment Providers Listed in Odoo Backend

You can access the payment providers through the following menu options:

- Invoicing > Configuration > Payment Providers
- Website > Configuration > eCommerce > Payment Providers

These paths will direct you to the configuration settings for managing payment providers.

Invoicing Customers Vendors Reporting	Configuration		int 🕵 🧔 🚺 📑 Mitchell Admin ■ payment_wallee_17
Payment Providers	Q Search	•	1-17/17 < >
Wallee Payment Providers	SEPA Direct Debit	Wire Transfer	Demo
Adyen adyen	Amazon Payment Services	Asiapay pay, Install	Authorize.net
Buckaroo	Flutterwave	Mercado Pago	Mollie Install
PayPal	Razorpay	Sips Install	stripe
Xendit			

#### Screenshot 2: Odoo Backend Configuration of Wallee Credentials

After selecting the Wallee Payment Provider from the list, navigate to the *Credentials* tab. In this section, you can enter the credentials for your Wallee Payment Provider space.

Additionally, you'll have the option to select the payment page type. Choose between *I-Frame* and *Lightbox* options to determine your preferred method of payment processing.

Invoicing Customers Vendors Reporting Configuration			¥ ஆ <sup>5</sup>
New Payment Providers Wallee Payment Providers 🏶	Published 📰 Wallee Gatew	ays 🔊 Wallee Logging	
Create Wallee Provider			
Wallee Payment Providers			
State ? Disabled			
<ul> <li>Enabled</li> <li>Test Mode</li> </ul>			
Website <sup>?</sup> My Website	l		
Credentials Configuration Messages			
Rest API UserID ?			
Rest API SpaceId ?			
Application Key ?			

To configure the Wallee Payment Provider in Odoo, you will need the following details from Wallee:

- 1. Rest API UserID: The Application User ID created in app.wallee.com.
- 2. Rest API SpaceID: The Space ID obtained from app.wallee.com.
- 3. **Application Key:** The Application Key generated in app.wallee.com.

After entering these details, you can set the status to **'Enabled'** for live transactions or **'Test Mode'** for testing purposes.

Additionally, you can customize the payment form and payment follow-up settings within the **Configuration** tab to tailor the payment experience to your needs.



#### Screenshot 3: Odoo Backend Configuration

Invoicing Customers Vendors Reporting Configuration		★ ≤ C <sup>2</sup> Witchell Admin ■ payment_wallee_17
New Payment Providers Wallee Payment Providers	Published Wallee Gateways Wallee Logging	1/18 < >
Create Wallee Provider		
Wallee Payment Providers		77.57 Hee
State <sup>7</sup> Disabled Enabled		
• Test Mode		
Website <sup>7</sup> My Website		
Credentials Configuration Messages		
PAYMENT FORM	PAYMENT FOLLOWUP	
Show Message ?	Payment Journal <sup>?</sup> Bank	
Payment Methods <sup>7</sup> Alipay Bancontact Credit / Debit Card Mastercard PostFi PostFinance E-Finance PostFinance Pay PostFinance Pay TWI	nance Card	
→ Enable Payment Methods		

After successful configuration, you can view the payment methods and logs related to the Wallee Payment Provider as follows:

- **Payment Methods:** Click on the 'Wallee Gateways' button to view and manage the available payment methods.
- Logs: Click on the 'Wallee Logging' button to access and review logs related to the Wallee payment provider.

# Screenshot 4: Wallee Payment Methods

nent Providers / Wallee Paym ee Payment Gateways 🏶	ent Providers		Q Search	▼ 1-9/9 < >
Name	Payment Meth	Transaction Interfa	oneClick Payme	Image Url
Credit / Debit Card	1,457,546,097,597	ONSITE		https://app-wallee.com/en-US/s/64211/resource/web/image/payment/method/credit-debit-card.svg?strategy=snapshot &snapshot=293861100000000000000000000000000000000000
II TWINT	1,457,546,097,639	OFFSITE		$https://app-wallee.com/en-US/s/64211/resource/web/image/payment/method/twint_svg?strategy=snapshot8/snapshot=293861/snapshot8/snapshot$
PostFinance Card	1,457,546,097,597	OFFSITE		https://app-wallee.com/en-US/s/64211/resource/web/image/payment/card-brand/postfinance-card.svg?strategy=snapshot&snapshot=293866.strategy=snapshot&snapsh
PostFinance Pay	1,689,233,132,073	OFFSITE		$https://app-wallee.com/en-US/s/64211/resource/web/image/payment/method/pf_pay.svg?strategy=snapshot&snapshot=293861000000000000000000000000000000000000$
PostFinance E-Finance	1,460,954,915,005	OFFSITE		https://app-wallee.com/en-US/s/64211/resource/web/image/payment/online-banking/postfinance-e-finance.svg?strategy=snapshot&snap
Postfinance Pay	1,689,233,132,073	OFFSITE		$https://app-wallee.com/en-US/s/64211/resource/web/image/payment/method/pf_pay.svg?strategy=snapshot&snapshot=293861000000000000000000000000000000000000$
Bancontact	1,521,548,803,555	OFFSITE		https://app-wallee.com/en-US/s/64211/resource/web/image/payment/method/bancontact.svg?strategy=snapshot &snapshot = 293861
Mastercard	1,543,209,984,299	ONSITE		https://app-wallee.com/en-US/s/64211/resource/web/image/payment/method/intelligent-credit-card.svg?strategy=snapshot&snapshot=293.ptps://doi.org/10.1011/1011/1011/1011/1011/1011/1011/
II Alipay	1,457,546,097,615	OFFSITE		https://app-wallee.com/en-US/s/64211/resource/web/image/payment/method/alipay.svg?strategy=snapshot8/snapshot=293861

# Screenshot 5: Wallee Payment Provider Logs

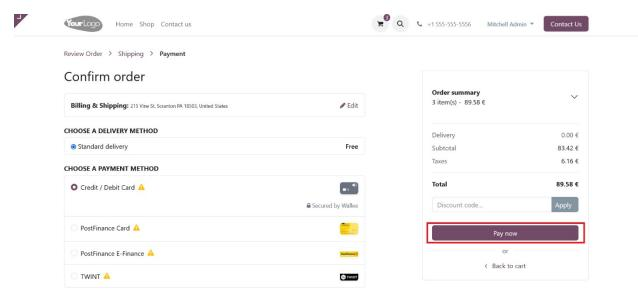
Invoicing Customers Vendors Reporting Configurat	ion		🛸 🥑 My Company (San Francisco) 🦉
Wallee Payment Provider Logs 🌣	Q Search	•	1-20 / 20 < >
Created on	Description		Status Code
02/11/2025 11:31:26	Successfully executed Wallee Services		200
02/11/2025 08:31:29	Successfully executed Wallee Services		200
02/11/2025 05:39:21	Successfully executed Wallee Services		200
02/11/2025 02:31:25	Successfully executed Wallee Services		200
02/10/2025 23:31:56	Successfully executed Wallee Services		200
02/10/2025 20:32:22	Successfully executed Wallee Services		200
02/10/2025 19:07:59	Successfully executed Wallee Services		200
02/10/2025 19:07:57	Successfully executed Wallee Services		200
02/10/2025 17:31:38	Successfully executed Wallee Services		200
02/10/2025 14:33:24	Successfully executed Wallee Services		200
02/10/2025 11:32:00	Successfully executed Wallee Services		200
02/10/2025 11:01:38	Successfully executed Wallee Services		200
02/10/2025 11:01:36	Successfully executed Wallee Services		200
02/10/2025 11:00:25	Successfully executed Wallee Services		200
02/10/2025 10:59:53	Successfully executed Wallee Services		200



## 3.2. Payment Processing from Website

Screenshot 6: Multiple Payment Methods Listed in the Payment Screen

Choose your preferred payment method from those listed on the payment screen based on your currency. Then, click the **'Pay Now'** button on the Odoo eCommerce payment screen to proceed to the Wallee payment interface and complete your payment.



## Screenshot 7: Wallee Payment Interface – I-Frame

On this screen, enter your card details and click the **'Confirm'** button. You will then be redirected to the payment status page on the Odoo eCommerce website.

Review Order > Shi				
Confirm or	<ul> <li>Simulation</li> <li>You can use the test information to simulate payment</li> </ul>	ents.	×	
Billing & Shipping	fanually enter your card details:			~
	ard Number *		_	0.00 €
Standard delivery				83.42 €
	xpiry Date *	Security Code *		6.16 €
O Credit / Debit Ca	MM / YY			89.58 €
O PostFinance Care	Confirm			Apply
O PostFinance E-Finance	ce 🛦	Name	or	
			< Back to cart	

Screenshot 8: Wallee Payment Interface - Lightbox

J YourLogo	Home Shop Contact us						
	r > Shipping > Payment		EU	R17.71			
Confin	m order		information to simulate	×			
Billing & S	Shipping: 215 Vine St, Scranton PA 18503, United Sta	payments.					
CHOOSE A E	DELIVERY METHOD	Manually enter your car	d details:				
Standar	d delivery	Card Number *					
CHOOSE A F	PAYMENT METHOD						
• Credit ,	/ Debit Card 🔺	Expiry Date *	Security Code *			17.71 €	
	nance Card 🔺						
O PostFin	nance E-Finance 🔺		Pay				
	A	Cancel Payment					
		easy pay a	any way with <b>wallee</b>				

# 3.3. Order Status

### Screenshot 9: Order Confirmation

Your Logo Hom	e Shop Contact us	<b>Q L</b> +1 555-5556 Mitchell	Admin 🔻 Contact Us
Thank you f Order S00038 ⊘ Payment Inform	for your order.	Order summary 3 item(s) - 89.58 €	~
Wallee Payment Provid	ers <b>Total: 89.58 €</b>	Delivery	0.00 €
Your payment has be	een successfully processed.	Subtotal Taxes	83.42 € 6.16 €
Billing & Shipping:	215 Vine St, Scranton PA 18503, United States	Total	89.58 €
Useful Links	About us	Connect with us	
Home About us Products Services	We are a team of passionate people whose goal is to improve everyone's life through disruptive products. We build great products to solve your business problems.	✓ Contact us ✓ info@yourcompany.exam ✓ +1 555-555-5556	
Services Legal Contact us	Our products are designed for small to medium size companies willing to optimize their performance.	f 🗙 🖿 🦛	



Screenshot 10: Order Cancelled

-	Your Logo Home	e Shop Contact us		<b>H</b> <sup>0</sup> Q V	+1 555-555-5556 Mitchell Adm	in 👻 Contact Us
	Payment Inform Wallee Payment Provid		īotal: 17.71 €		Order summary 1 item(s) - 17.71 €	~
	Your payment has be	en cancelled.	1		Delivery	0.00 €
	Billing & Shipping:	215 Vine St, Scranton PA 18503, United States			Subtotal Taxes	15.40 € 2.31 €
					Total	17.71 €
	Useful Links	About us			Connect with us	
	Home About us Products	We are a team of passionate people whose goal is to ir life through disruptive products. We build great produc business problems.			<ul> <li>Contact us</li> <li>✓ info@yourcompany.example.co</li> <li>+1 555-555-5556</li> </ul>	
	Services Legal Contact us	Our products are designed for small to medium size co optimize their performance.	ompanies willing to		f 🗙 in 🐔	

# 3.4. Wallee Multi-Website for Multi-Space Backend Configuration

Screenshot 11: Creating new Wallee Provider

For multi-website configuration, you need to create separate Wallee payment providers for each website. To do this, use the **"Create Wallee Provider"** button to set up individual payment providers for each site.

Invoicing Customers Vendors Reporting Configuration		¥ 🕵 🧿 🕐 👹 Mitchell Admin ∎ payment_wallee_17
New Payment Providers Wallee Payment Providers 🎓 🤷 🏷	Published         The Wallee Gateways         Description         Wallee Logging	1/18 🔇 >
Create Wallee Provider		
Wallee Payment Providers		Res Theorem
Credentials Configuration Messages		
Rest API UserID <sup>2</sup> 1,234 Rest API SpaceId <sup>2</sup> 1,234		
Application Key <sup>?</sup>		
Payment Page <sup>2</sup> IFrame		



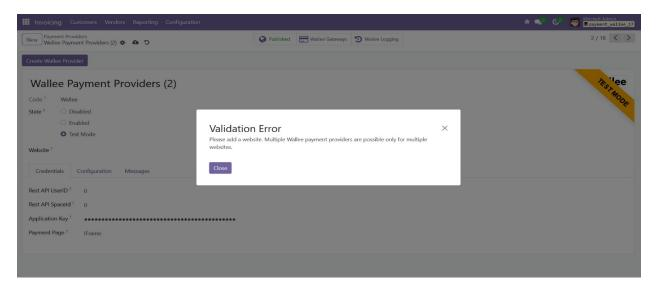
*Screenshot 12: Mapping Website to Wallee Provider* 

Clicking the **"Create Wallee Provider"** button will create a new Wallee Provider in Odoo with a unique name. Next, you'll need to associate this provider with the desired website and input the credentials for the Wallee space that isn't already configured in Odoo.

Invoicing Customers Vendors Reporting Configuration		🕸 🐋 🥑 🛃 Mitchell Admin
New Payment Providers (2) 🍄	Published 📰 Wallee Gateways 🕲 Wallee Logging	2/18 < >
Create Wallee Provider		
Wallee Payment Providers (2)         Code <sup>†</sup> Wallee         State <sup>†</sup> Disabled         Enabled       Enabled         Test Mode       Test Mode		rest wook
Website <sup>7</sup> My Website 2 Credentials Configuration Messages		
Rest API UserID ?		
Rest API Spaceld ?		
Application Key <sup>7</sup>		
Payment Page ? IFrame		

If you attempt to save the Wallee provider without associating it with a website, or if you try to map it to a website that's already assigned, the system will prevent this action and display error messages, as shown in the screenshots below.

Screenshot 13: Message Displayed without Mapping to a Website.

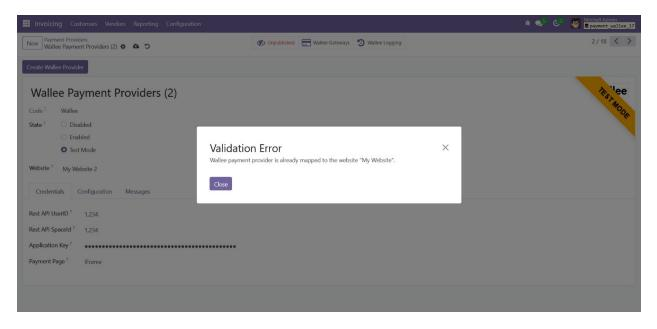




Wallee Payment Provider Plugin for Odoo v17.0

Screenshot 14: Message Displayed the Website is already Mapped to a Wallee

Provider.



To enable multi-website functionality, you must configure the domain names for each website.

Screenshot 15: Mapping Domain to Websites.

🗰 Website Site eCommerce Reporting	Configuration		🕸 🔍 5 🔮 🐻 Mitchell Admin 🖥 payment_wallee_17
New Websites 🌣	Q Search	•	1-2/2 < >
Website Name	Website Domain	Default Language	Theme
My Website		English (US)	Default Theme
My Website 2		English (US)	



#### Wallee Payment Provider Plugin for Odoo v17.0

Screenshot 16: Mapping Domain to Websites

III Website Site eCommerce Reporting Configuration	ૠ 🕵 02 🐻 Mitchell Admin ■ payment_wallee_17
New Websites My Website 🌣	1/2 < >
Website Name ? My Website	
Website Domain ?	
Website Logo 7	
Languages ? English (US) ×	
Custom Code Product Page Extra Fields	
Custom <head> code ?</head>	
Custom end of <body> code ?</body>	

# 3.5. Invoice Payment Process

Screenshot 17: Portal User Dashboard

By clicking on the **My Account** menu, users can view documents such as invoices and sales orders associated with their account.

YourLogo Home She	op Contact us	F	Q	✤ +1 555-555-	5556 Joel Willi: 💌	Contact Us	
					🛎 My Account		
					🕒 Logout		
Useful Links	About us			Connect with u	us		
	We are a team of passionate people whose goal is to improve everyone's			🗩 Contact us			
About us Products	life through disruptive products. We build great products to solve your business problems.			info@yourcor +1 555-555-5	npany.example.com 556		
Legal Contact us	Our products are designed for small to medium size companies willing to optimize their performance.			f X	in 🐐		
Copyright © Company name				Powered by	doo - The #1 Open So	urce eCommerce	

#### Screenshot 18: Portal User Account Dashboard

#### By clicking the Invoices menu, users can view all their invoices.

Your Logo Home Sho	op Contact us		Ħ	Q	<b>%</b> +1 555-555-5556	Joel Willis 👻 Contact Us
My account						
1 Quotations to review	N					Joel Willis YourCompany
Sales Orders Follow, view or p	bay your orders	Your Invoices Follow, download or pay your invoices	;			<ul> <li>858 Lynn Street Bayonne NJ 07002 United States</li> <li>(683)-556-5104</li> <li>joeLwillis63@example.com</li> <li>Edit information</li> </ul>
Connection & Configure your of	ጷ Security connection parameters					
Useful Links	About us			C	Connect with us	
Home About us Products Senvices		people whose goal is to improve everyone's ts. We build great products to solve your			<ul> <li>Contact us</li> <li>✓ info@yourcompany.e</li> <li>↓1 555-555-5556</li> </ul>	xample.com

#### Screenshot 19: Invoices List

Here, users can view all their invoices. From this list, they can select an invoice to proceed with the payment.

ୡ / Invoices & Bills				Sort By: Date - F	ilter By: Invoices 🔻
Invoice #	Invoice Date	Due Date	Status		Amount Due
INV/2024/00006	09/02/2024	09/02/2024	O Waiting for Payment	Pay Now	\$ 147.00
Useful Links	About us			Connect with us	
Useful Links Home About us Products Services	We are a team of passior	nate people whose goal is roducts. We build great pro		Connect with us	m



#### Screenshot 20: Invoices Payment Process

#### Click the 'Pay Now' button to proceed with the payment.

/ Invoices & Bills / INV/2024/00006				
\$ 147.00 © Due in 0 days	៉ា Your logo			
<ul> <li>Pay Now</li> <li>Download</li> </ul>	YourCompany 250 Executive Park Blvd, Suite 3400 San Francisco CA 94134 United States			
Salesperson				
Witchell Admin Send message				
			Company, Joel Willis	
<ul> <li>Scranton, United States</li> <li>+1 555-555-5555</li> </ul>		Bayo	Lynn Street nne NJ 07002 ed States	
Powered by odoo				
	PROFORMA Invoice IN	V/2024/000	06	
	Invoice Date:	Due Date:		
	09/02/2024	09/02/2024		
	09/02/2024 Description	09/02/2024 Quantity	Unit Price Taxes	Amount

Screenshot 21: Payment Methods Listing

Select your preferred payment method to proceed with the payment, and then click the **'Pay'** button to access the Wallee provider interface.

YourLogo Home Shop Contact us		● ● ● ● ● ● ● ● ● ● ● ● ● ● ● ● ● ● ●	Contact Us
# / Invoices & Bills / INV/2024/00006	Pay with	×	
	CHOOSE A PAYMENT METHOD		
\$ 147.00 © Due in 0 days	🔿 Credit / Debit Card 🔺		
Pay Now		_	
📥 Download			
Salesperson		Pay	
Mitchell Admin Send message			
Scholmessage     Scranton, United States		YourCompany, Joel Willis 858 Lynn Street	
<sup>©</sup> +1 555-5555		Bayonne NJ 07002 United States	
Powered by odeo	PROFORMA Invoice IN	VV/2024/00006	
	Invoice Date: 09/02/2024	Due Date: 09/02/2024	
	Description	Quantity Unit Price Taxes	Amount
	[E-COM06] Corner Desk Right Sit	1.00 147.00	\$ 147.00
		Total	\$ 147.00



#### Screenshot 22: Wallee Payment Interface

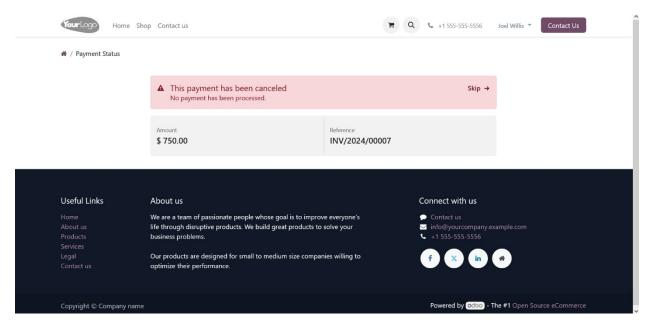
Based on the Wallee provider's payment page configuration, users will see either the Wallee IFrame or Lightbox payment interface.

Home Shop Contact us	(Q. 6)	SSS-SSS6 Joel Willis ~ Contact Us
₩ / Invoices & Bills / INV/2024/00006	usD147.00	
\$ 147.00 Olue in 0 days	✓ Simulation ×	
O. Pay New	You can use the test information to simulate payments.	- Wallee
Salesperson	Manually enter your card details:	
♀ Scranton, United States └ +1 555-555-5555		Company, Joel Willis 858 Lynn Street Bayonne NJ 07002 United States
Rowered by poloo	Expiry Date * Security Code *	4/00006
	Рау	e Date: 102/2024
	Cancel Payment	Uantity Unit Price Taxes Amount 1.00 147.00 \$147.00
	easy pay any way with <b>wallee</b>	Total \$147.00

#### Screenshot 23: Payment Success Page

Once the payment is successful, users will see the confirmation message below:

Home Shop Contact us		R Q	<b>%</b> +1 555-55	5-5556 Joel Willis	Contact Us
# / Invoices & Bills / INV/2024/00006 \$ 147.00  Raid	✓ Thank you!				
ل که معالم ک Salesperson	Your payment has been success	sfully processed.			
Mitchell Admin     Send message     Scranton, United States	Your logo YourCompany 250 Executive Park Blvd, Suite 340	00			
← +1 555-555-5555	San Francisco CA 94134 United States				
Powered by adoo			858 Ly	ompany, Joel Willis nn Street ie NJ 07002 States	
	PROFORMA Invo	oice INV/202	4/0000	6	
	Invoice Date: 09/02/2024		ue Date: 9/02/2024		
	Description		Quantity	Unit Price Taxes	Amount



#### *Screenshot 24: Payment Failed/Cancelled Page*

Screenshot 25: Invoice Payment Process from Odoo Backend

Once you generate and confirm an invoice in the Odoo backend, a **'Preview'** button will appear. Clicking this button will redirect you to the portal page, where you will find a **'Pay Now'** button. Clicking the **'Pay Now'** button will open the payment interface as explained earlier.

Invoicing Customers Vendors Reporting Configuration	🕸 🧟 💆 🗮 Mitchell Admin
New Invoices INV/2024/00005 <b>\$</b>	1/1 < >
Send & Print Register Payment Preview Credit Note Reset to Draft	Draft Posted Send message Log note Activities Q 🗞 👌 Following
You have outstanding credits for this customer. You can allocate them to mark this invoice as paid.	Today
Customer Invoice INV/2024/00005	Mitchell Admin - now Invoice validated • / → INV/2024/00005 (Number)
Customer <sup>7</sup> YourCompany, Mitchell Admin Invoice Date <sup>7</sup> 09/02/202- 215 Vine St. Payment Reference <sup>7</sup> INV/2024, Scranton PA 18503 Due Date <sup>7</sup> 09/02/202 United States Due Date <sup>7</sup> 09/02/202	Draft → Posted (Status)
Delivery Address <sup>7</sup> YourCompany, Mitchell Admin Currency <sup>7</sup> USD	
Invoice Lines Other Info	
Product Label Quantity Price Taxes	Tax excl. 🛫
[E-COM09] Large Desk [E-COM09] Large Desk 1.00 1,799.00	\$ 1,799.00
Terms & Conditions: http://localhost.8017/terms	Total: \$1,799.00



### Screenshot 26: Invoice Payment Process Portal Page

<b>Website</b> Site eCommerce Reporting Configuration		5	🛛 My Website 👻	🕇 New 🖋 Ed	it
Home Shop Contact us	F Q	🐛 📞 +1 555-5555 Mitchell Admin 👻	Contact Us	•	Î
	► Q s is a preview of the customer portal. → Back to edit models Tour logo Your Company 250 Executive Park Blvd, Suite 3400 San Francisco CA 94134 United States		×	•	
*+1 555-5555 Powered by odoo	PROFORMA Invoice INV/2 Invoice Date: 09/02/2024	Scranton PA 18503 United States 2024/00005 Due Date: 09/02/2024			~



# 4. Technical Requirements / Compatible With:

- Technical Requirements: Odoo Sales, Payment and Website Module.
- Compatible with ODOO community version 17.0.

# 5. Changes Log / Release Notes

Version 2.1.2: February 2025

• Refinement of payment transaction logging feature.

Version 1.1.2: January 2025

• Bug Fixes and improvements.

Version 1.1.1: August 2024

• Added multi-website compatibility.

Version 1.0.0: April 2023

• Initial release.

# 6. Support

If you have questions, use our contact form at <u>webshopextension.com</u> or email at <u>support@webshopextension.com</u>.